

https://doi.org/10.1038/s44168-024-00120-6

Is renewable energy sustainable? Potential relationships between renewable energy production and the Sustainable Development Goals

Check for updates

Jing Tian 🖻 🖂, Sam Anthony Culley, Holger Robert Maier 🕲 & Aaron Carlo Zecchin 🛡

Given the key role renewable energy plays in averting the impending climate crisis, assessments of the sustainability of renewable energy systems (RESs) are often heavily skewed towards their environmental benefits, such as reductions in carbon emissions. However, RES projects also have the potential to actively harm progress towards other aspects of sustainability, particularly when hidden within the energy generation process. Given the growing understanding of the 'dark side' of renewables, we must ask the question: Is renewable energy sustainable? To gain a better understanding of this issue, we analyzed the degree of alignment of seven aspects of the renewable energy production process with the Sustainable Development Goals (SDGs) and their targets for six renewable energy types categorizing the relationships as either enablers or inhibitors. This information makes it possible for decision- and policy- makers to move beyond carbon tunnel vision to consider the wider impacts of RESs on sustainable development.

Achieving net zero carbon emissions is the holy grail of climate change policies, with the transition to renewable energy sources often considered the hero in this quest. While the need to transition to renewables is unquestioned, the myopic pursuit of achieving net zero emissions has resulted in 'carbon tunnel vision¹⁴ (i.e., a focus on the ability of renewables to reduce carbon emissions at the expense of the consideration of wider impacts), as a consequence of which the broader environmental, social and economic impacts (both positive and negative) of the transition are generally ignored. This means that we are now in treacherous territory, as the switch to renewables to address the current climate crisis could unwittingly create a cascade of other problems for future generations. Consequently, there is a need to better understand the potential positive and negative impacts of renewable energy systems so that we can ensure that the transition to renewables can occur in a sustainable manner.

In order to meet this need, we present a high-level overview of the potential enabling (positive) and inhibiting (negative) relationships between renewable energy systems (RESs) and the United Nation's Sustainable Development Goals (SDGs)², based on a review of the literature (see Fig. 1 caption for details and definitions). We pay particular attention to how these relationships vary for different types of renewable energy systems (biomass, hydropower, solar, geothermal, wind, wave & tidal³) and how the various

aspects of the renewable energy production process affect the environmental, social and economic elements of sustainability as characterized by the SDGs⁴. This enables us to obtain a better understanding of (i) the degree of sustainability of renewable energy systems, (ii) the impacts of adopting carbon tunnel vision, and (iii) what we need to do to broaden our vision to achieve more sustainable outcomes.

How sustainable are renewable energy systems?

While the transition from fossil fuels to renewable energy sources is strongly associated with positive impacts on climate action (SDG 13), there can also be a number of inhibiting relationships with this SDG (Fig. 1b). Such cases primarily involve the flaring (i.e., burning) of greenhouse gas, leading to emissions during certain types of renewable energy production (e.g., the generation of carbon emissions⁵ and the leakage of methane during transportation and storage⁶ for biomass production; the release of greenhouse gases when drilling for geothermal energy⁷; and disturbing deep underwater sediments (e.g., particles settled at the bottom of water bodies) during the operation of hydropower plants⁸). More importantly, renewable energy systems can also have potential enabling and inhibiting relationships with a number of other SDGs within the environmental category, including

School of Architecture and Civil Engineering, University of Adelaide, Adelaide, SA 5005, Australia. 🖂 e-mail: jing.tian@adelaide.edu.au

50G¹⁵

socg

(a)

SOG 14

SDG 13

5DG

SDG 6

Potential enabling relationships from renewable energy production

soc,

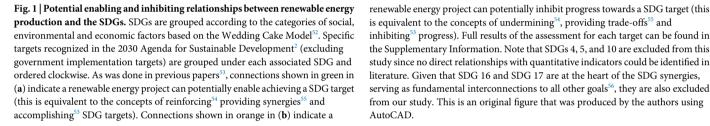
Peel of

SDG 11

5DG2

SDG 3

SOG>



SDG 8

Enabling

life below water (SDG 14), life on land (SDG 15) and clean water and sanitation (SDG 6).

Impacts related to life below water (SDG 14) are primarily associated with the production of wave and tidal power, with potential enabling relationships including enhancing the protection of coastal areas, as the installation of barriers and turbines can contribute to nutrient accumulation for coral protection^{1,9}, and potential inhibiting relationships including threats to marine life, such as the harming of bird populations by offshore wind farms^{10,11}. For life on land (SDG 15), potential enabling relationships include the repurposing of natural land, such as establishing wind and solar farms on degraded land¹², whereas potential inhibiting relationships include the degradation of land quality when biomass contributes to soil erosion and degradation through the use of energy crops and the collection of crop residuals¹³. Regarding clean water and sanitation (SDG 6), potential enabling relationships include improved water-use efficiency^{14,15} and potential inhibiting relationships relate to the reduced availability of drinking water, such as the contamination of underground aquifers from geothermal exploration, the tainting of potable surface water as a result of the leakage of biomass feedstock, and the allocation of significant water resources for hydropower infrastucture^{16,17}.

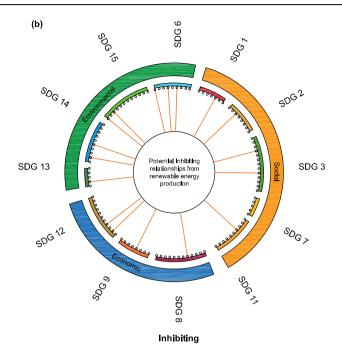
In addition to their impact on the production of affordable and clean energy (SDG 7), renewable energy systems can also affect a range of other SDGs in the social category, including no poverty (SDG 1), zero hunger (SDG 2), good health and well-being (SDG 3), and sustainable cities and communities (SDG 11). However, in contrast to SDG 7, where renewable energy systems solely act as enablers, for these other SDGs, they can act as both inhibitors and enablers. For example, in relation to no poverty (SDG 1), potential inhibiting relationships stem from the intermittency of wind and solar energy sources¹⁸, while enablers could relate to the improvement of living standards through the provision of usable energy¹⁹. As far as zero hunger (SDG 2) is concerned, potential inhibiting relationships include the inhibiting⁵³ progress). Full results of the assessment for each target can be found in the Supplementary Information. Note that SDGs 4, 5, and 10 are excluded from this study since no direct relationships with quantitative indicators could be identified in literature. Given that SDG 16 and SDG 17 are at the heart of the SDG synergies, serving as fundamental interconnections to all other goals⁵⁶, they are also excluded from our study. This is an original figure that was produced by the authors using

reduction of land availability for food production due to renewable energy installations¹³, with potential enabling relationships pertaining to the integration of RESs into agricultural farms (e.g., shading crops with solar panels)²⁰, which has the potential to enhance resilience and productivity within the agriculture sector. Regarding good health and well-being (SDG 3), inhibiting relationships could include illnesses caused by harmful chemicals inadvertently released into the air and water, such as hazardous wastewater from geothermal energy production²¹, while potential enabling relationships include the prevention of respiratory infections and disease related to carbon pollution²². Finally, in relation to sustainable cities and communities (SDG 11), inhibiting relationships could arise from the environmental impact of RESs on modern cities, such as foul odours from biomass conversion, alterations in the microclimate caused by wind turbines and hydropower dams²³ and light pollution from solar panels²⁴. In contrast, potential enabling relationships might relate to reduced damage to heritage land compared with that caused by the exploitation of conventional energy sources12,25.

RESs also have potential enabling and inhibiting relationships with various economic SDGs, including decent work and economic growth (SDG 8), industry, innovation and infrastructure (SDG 9) and responsible consumption and production (SDG 12). In relation to decent work (SDG 8), potential enabling relationships include the provision of decent work opportunities within emerging RES projects²⁶, while inhibiting relationships relate to the likely reduction in job availability in the fossil fuel industry^{27,28}. As far as industry, innovation and infrastructure (SDG 9) is concerned, potential enabling relationships include decreased carbon intensity through soil carbon sequestration and CO2 recycling, while inhibiting relationships could relate to bioenergy and hydropower, for which energy sources require transportation, potentially increasing carbon intensity²⁹. With regard to responsible consumption and production (SDG 12), enabling relationships could include improved management of natural resources, where waste and

2

is equivalent to the concepts of undermining⁵⁴, providing trade-offs⁵⁵ and AutoCAD.

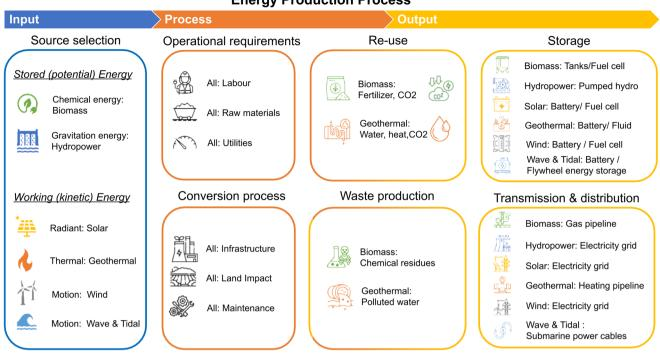


Perspective

		Bi	ior	na	ss	(P ,)			-	lro ve						So	ola	*	4	ľ	1		t		ec rn)- nal		2	,	I	Wi	ind	1 -		Ĩ		V		ive ida	e & al	~		` ≈
	1 № #¥####	O S	P O	С	A	U R	D	Т		D S	P O	P C	W A W A	U R	D T	T S		P	P	A V	/ R	D	S T S T		C S	P O	P C	A W	R U R U		T S	O S	0 P 0 P	P C		U R	D T	T S		F	P F		V F	R T	S T S T
Social	2 ZERO HUNGER	S O S	O P O	C P C	W A W	R U R	T D T	S T		S D S	O P	C P C	W	R U R	T D T	S S	s o s	O P			/ R U / R		S T S T		s O S O	O P O	C P C	W A W	R	T D T	S T S	s o s	O P	C P	W A W	R U R	T D T	S T S	s o s	C F				R T J C	S T S T
	3 GOOD HEALTH AND WELL-BEING	0	0	C P C P	A	R	D	S T S T		S S O	P O	P C	A W	U R	T D T D	T S	0		P		/ R U / R		S T S T		S O S O	P O	P C	A W	R U R U	т	T S	0 S	0 P 0 P	P C	A W		D T	T S	0 S	C F	PF		V F	R T	S T S T
	7 AFFORDABLE AND CLEAN ENERGY	S O S O	P O	P C P	A W A	U R U	D T D	S T S T	1	S	P O	P C	А	U R	т	T S	0 S	0 P 0 P	P C	A V	U R	D	S T S T		S O S O	P O	P C	A W	R U R U	D T	T S	0	0 P 0 P	P C	A W	U R	D T	S T S T	O S) (P F		VF		- S T - S T
		s	P O	P C	A	R	D	S T S T		S	P O	P C		U R	т	T	0 S		P		U R	D T	S T S T			P O	P C	A W	R U R U	D T	T S	S	P O	P C	A W	U R	D T	Т	0 S		P F		V F	J C R T	- S - S - S - T
	8 DECENT WORK AND ECONOMIC GROWTH	S O S	0	С	A W	R	D	T S		S	P O	P C	A W	U R	т	T S	S	P	P C	A V			S T S			P O		A W	R U R	D T	T S	S	P O	С	A W	R	D	S T S	0 S		P F		V F	J C R T	
Economic	9 ACUSTRY, INVOLUTION AND INFRASTRUCTURE	0 8 0 8 0	P O	P C P C P	W A W	R	T D T	s	1	S D S S D	0 P 0	P C	W A W	R U R	_	S T S	0 S	0 P 0			R U		T S T S T S T		S S S S	0 P 0	C P C	A W	R U R U	D T	S T S	O S	P O P O P	C P C	A W	R U R	T D T	T S T S T	O S	F F			V F	R T J C R T	s
ш	12 ESPONSIBLE CONSUMPTION AND PRODUCTION	S O S O	P	P C	A	R	D	S T S T		S	P O	P C		U R	D T	T S	0 S		P	A V	U R	C T	S T S T	1		P O	P C	A W			T S	S	P O	P C	W	U R	D T	S T S T	0 S		P F		V F	J C R T	S T S T
	13 climate	S O	Ρ	CP	A		D	Т		S D	Р	Ρ	Α	U	_	т	s O	Ρ	P	A		D	ST		О	P	CP	Α	RU	T D	т		O P	CP	A	R U	D	Т		F	PF	P	A L	R T J C	T
mental	14 LIFE SELOW MATTER	0	P O P	P C	A W A	U	D T D	T S T		S S S S	P O P	P C P	A W A	U R U	T D T D T	T S T	0 S O	P O P	P C P		U R U	T	S T S T S		S S S S	P O P	P C P	A W A	R U R U R	D T D	T S T	O S O	0 P 0 P 0	P C P	A W	U R U	D T D	S T S T S	o s o	F	P F				S T S T S
		O S O	P O P	P C P	A W A W	U R U R	D T D T	T S T S	•	S S S	P O P O	P C P C	A W A W	U R U R	D T D T	T S T S	o s o s	P O P	P C P		U 7 R U 7 R	T T T	T S T S		S S S	P O P O	P C P C	A W A W	U R U R	D T D T	T S T S	O S O S	P O P O	P C P C	A W A W	U R U R	D T D T	T S T S	o s o s	F C F	P F D C P F D C D C			ט נ ד א ט נ א ד) T S T S
ш	6 CLEAN WATER AND SANILLINON	S O S	0 P 0	C P C	M A	RUR	T D T				O P	С	A W A W	R U	T D		s o s	0 P			/ R U / R		T S T S T S T		S	O P	С	W A W	U R U R U	T D T	S T S	s o s	O P	С	W A W	R U R	T D T		s o s	F				R T J C R T) T S) T S) T
																											_	_																	
		s O	Source selection					O P	Ope		BITOR perational quirements		CP				/ers		ı		RU		Re-use																						
		W Waste A production					T			nsmis istrib				s T			Sto	orag	je																										

Fig. 2 | Potential enabling and inhibiting relationships between renewable energy production and SDGs grouped by renewable energy type and aspect of the renewable energy production process. SDG targets are presented by a single value and are divided into three principal spheres—social, economic, and environmental —which are depicted on the vertical axis. The horizontal axis categorizes the six renewable energy types. Within each type, the seven aspects of the energy production process (see Fig. 3) are presented in two rows, where connections are shown between a SDG, renewable energy type and aspect of the renewable energy production

process. A green index color represents 'enablers,' while the orange index color signifies 'inhibitors'. A lack of highlighting indicates the absence of identified evidence from literature, although it is important to note that this does not necessarily imply the absence of a relationship per se, just that this was outside of the boundary of consideration used here (more details are provided in the Supplementary Information). This is an original figure that was produced by the authors using the Microsoft Excel Spreadsheet Software.



Energy Production Process

Note: The upstream indirect emissions are not included when considering the model's system boundaries.(LCA, SCAOPE 3)

Fig. 3 | Details of the seven aspects of the renewable energy production process considered in relation to their effects on the SDGs. These aspects are presented within the context of the operational input-process-output concept. Source selection is considered as the first aspect, noting that the storing of potential energy is where impacts emerge—there are no direct impacts from renewable energy types with kinetic energy sources. The process of converting the source into energy can influence SDGs, both through the conversion process itself (i.e., plant location) and the

associated operational requirements. After the completion of the renewable energy production process step and before the generation of the output, by-products can either be re-used elsewhere or go to waste. The production outputs can be divided into two parts: storage for local use and operational support, and transmission and distribution for grid connection or delivery. This is an original figure that was produced by the authors using Microsoft PowerPoint.

recyclable materials as waste can be utilized as a bioenergy source³⁰, whereas potential inhibiting relationships include encroachment on natural resources and the generation of hazardous waste^{15,21}.

What is the impact of carbon tunnel vision?

In order to obtain a more holistic and comprehensive understanding of the impact carbon tunnel vision has on broader aspects of sustainability, the relationships in Fig. 1 are decomposed by renewable energy type and aspect of the energy production process (Fig. 2). The different types of renewables considered include biomass, hydropower, solar, geothermal, wind, and wave & tidal, as these are the most commonly used sources, given current technologies. The aspects of the renewable energy production process considered include source selection, conversion and associated operational requirements, re-use, waste production, storage and transmission & distribution (Fig. 3), as these can differ for different types of RESs and include lesser-known elements of the renewable energy supply chain that often receive diminished attention. In the absence of this more nuanced understanding, it is easy to underestimate both the negative and positive sustainability impacts of renewable energy production on SDGs, making it more difficult to escape the currently adopted carbon tunnel vision, as detailed in subsequent sections.

Underestimation of negative sustainability impacts

As can be seen from Fig. 2, one of the major impacts of adopting carbon tunnel vision is that, by solely focusing on climate action (SDG 13) and the production of affordable and clean energy (SDG 7), the vast majority of inhibiting relationships between renewable energy production and the SDGs (i.e., the orange cells in Fig. 2) are ignored, which is likely to result in a distorted view of the sustainability of RESs. However, it should be noted that the focus on net zero emissions might not be the only reason for the lack of

consideration of the potentially negative impacts of renewables on sustainability. This is because inhibiting relationships are primarily associated with the less well-known and understood aspects of the renewable energy production process (such as conversion and associated operational requirements, re-use and the generation of waste), rather than the more well-known and better understood processes (such as those associated with source selection, storage and transmission & distribution).

These potentially negative impacts affect a range of SDGs (Fig. 2). For example, operational requirements of renewable energy projects can have a negative impact on SDG 2 (zero hunger) because the development of RESs competes with the agricultural sector for natural resources such as water and minerals, along with land use¹⁵. This is particularly the case for bioenergy, as energy farming may occupy agriculturally viable land^{13,16}. The conversion process and storage of energy can have a negative impact on SDG 11 (sustainable cities and communities), as renewable energy plants and storage facilities can unintentionally encroach on cultural and heritage lands, especially sacred lands of First Nations people (i.e., for indigenous peoples who are the earliest known inhabitants of an area), posing a potential infringement on indigenous rights^{25,31}. Similarly, the conversion process can have a negative impact on SDG 15 (life on land), as renewable energy facilities are likely to cause damage to the biodiversity of surrounding areas (i.e. natural wildlife)^{32,33}.

In most cases, the inhibiting relationships between the aspects of the renewable energy production process and the SDGs are specific to a particular renewable energy type. For example, the storage component of the source selection step (Fig. 3) can negatively impact SDG 12 (responsible consumption and production) in the case of biomass and hydropower. For the former, this is because the feedstock required for bioenergy production necessitates the use of storage facilities, like warehouses or hubs for biomass

storage and pre-processing³⁴, thereby increasing material resource use and land occupation. For the latter, this is because the storage of water required for hydropower production necessitates the use of dams or reservoirs for storage and collection, potentially altering and using surrounding natural resources^{21,35}. In contrast, this is not the case for solar, wind and wave & tidal energy (Fig. 3).

Similarly, the conversion process (Fig. 3) can result in an inhibitive relationship with SDG 14 (life below water) for hydropower, wind and wave & tidal. For hydropower, this is due to the potential to artificially alter aquatic ecosystems and redirect the flow of rivers^{21,35}. For wind power, this is because of the potential contribution of offshore wind farms to biofouling and the generation of underwater noise³⁶, whereas for wave & tidal power, tidal barriers can modify the flow of water and wave patterns^{1,9}. However, the same does not apply to biomass, solar, or geothermal. This demonstrates that particular care must be taken to understand the inhibiting factors for different renewable energy types in order to obtain a comprehensive understanding of their impact on sustainability.

Underestimation of positive sustainability impacts

Figure 2 also highlights that another significant impact of adopting carbon tunnel vision by only considering SDG 13 (climate action) is the lack of consideration of a large number of the other positive SDG impacts of renewable energy production, which is also likely to result in a distorted assessment of the sustainability of RESs. As can be seen in Fig. 2, all types of RESs exhibit potentially enabling relationships with all of the social (i.e., SDGs 1 - 3, 7, 11) and economic (i.e., SDGs 8, 9, 12) aspects of sustainability. In addition, the components of the renewable energy production process where these occur are generally the same. For example, for SDG 1 (Target 1.5: build resilience to environmental, economic and social disasters), there is a potentially enabling relationship with source selection, transmission & distribution, and storage. This is because renewable energy can directly assist individuals in impoverished conditions by providing them access to electricity, thereby reducing their risk of suffering from local disasters³⁷. For SDG 2 (zero hunger), there is a potentially enabling relationship with transmission and storage, attributable to the efficiency and advanced integrated farming techniques that can be enhanced when food production is paired with RESs³⁸. Similarly, for SDG 3 (good health and well-being), there is a potential enabling relationship from using renewable energy (conversion, transmission & distribution and storage), as this can reduce the risk of cardiovascular diseases caused by air pollution (PM2.5, PM10)²², as well as chronic respiratory disease resulting from the burning of traditional energy sources like coal and fuel³⁹. For SDG 15 (life on land), there is a potentially enabling relationship with the conversion process, as renewable energy plants do not require further deforestation for installation and can repurpose degraded land, such as deserts or areas suffering from soil erosion¹².

However, some of these enabling relationships only apply to specific combinations of renewable energy type and aspects of the energy production process. For example, biomass and hydropower can have a positive impact on SDG 6 (clean water and sanitation) and SDG 11 (sustainable cities and communities) because they are able to use municipal wastewater as one of their energy sources^{30,40}, thereby purifying water and reusing it as a product or by-product⁴¹. Additionally, bioenergy, geothermal energy and hydropower can have a positive impact on SDG 12 (responsible consumption and production), as bioenergy production can result in the generation of fertilizer as a by-product, thereby reducing material usage and promoting recycling^{42,43}, hydropower can supply clean water to downstream areas⁴⁴, and geothermal energy can provide heating/irrigation water for direct applications such as greenhouse farming⁴⁵.

How do we broaden our vision?

As highlighted in the previous sections, while renewable energy sources are a strong enabler of climate action, as well as a number of other SDGs, they can also have a range of negative social, environmental and economic impacts. Consequently, there are several significant conclusions to draw that affect how we should think about climate policy:

- Ignoring the potential negative impacts of RESs in the singular pursuit
 of net zero carbon emissions has the potential to result in disastrous
 consequences and the perverse outcome that solutions intended to
 increase the sustainability of humankind actually have the opposite
 effect. We need to heed the lessons of history to avoid another "hole in
 the ozone layer" by trying to "fix" a specific issue without considering
 all potential consequences in an integrated fashion. For policy makers,
 this can be combated by more cross-agency participation in the
 management of renewable energy zones and planning, so that tradeoffs of a proposed solution can be more apparent.
- RESs have enabling relationships with a much broader range of SDGs, not just climate action (SDG 13) and affordable and clean energy (SDG 7), which, if ignored, can significantly underestimate their positive impact on sustainability. This includes the potential to improve the living conditions of communities through the creation of employment opportunities, improved access to resources or reduced health risks, as well as through supporting the biodiversity of the surrounding environment. While there is mounting political pressure to deliver on decarbonization targets, these synergies are at risk of not being capitalized on, and the multiple benefits of implementing renewable energy projects need to be framed in a more holistic way.

By identifying the potential inhibiting and enabling relationships between RESs and the SDGs, this paper provides a blueprint for sustainability assessments that will enable us to broaden our vision beyond considering the impacts of renewables on net-zero emissions to considering the full range of sustainability impacts, allowing for more structured conversations to occur within project management and policy development. This includes an awareness of all potential negative and positive impacts of different types of renewables on different elements of sustainability, as well as for which aspect(s) of the renewable energy production process they occur. Such awareness is especially important for the aspects for which management decisions determine whether sustainability impacts are enabling or inhibiting. For example, the conversion process can have both positive and negative impacts on SDG 11 (sustainable cities and communities), depending on how the government and local society manage their strategy for the preservation, protection, and conservation of all cultural and natural heritage. Similarly, operation and transmission & distribution can have both positive and negative impacts on SDG 8 (decent work and economic growth), depending on the degree to which renewable energy sources are able to promote GDP growth⁴⁶ and create more job opportunities with fair pay⁴⁷. To further the ability for renewable energy projects to be more sustainable, future work on this topic should focus on ways to quantity the impact renewable energy projects can have on the SDGs identified, to allow for more direct comparisons for decision makers^{48,49}, and policy makers alike^{50,51}.

The enabling and inhibiting relationships between renewable energy sources and the SDGs identified in this paper provide a step toward the information needed to develop climate policy and associated action plans that ensure that we can achieve net zero emissions by implementing RESs in a sustainable manner. This will enable us to address the climate crisis in a manner that avoids mistakes of the past and creates a positive future for our planet.

Received: 15 December 2023; Accepted: 3 April 2024; Published online: 08 May 2024

References

- 1. Konietzko, J. Moving beyond carbon tunnel vision with a sustainability data strategy. Available at: https://digitally.cognizant.com/moving-beyond-carbon-tunnel-vision-with-a-sustainability-data-strategy-codex7121.
- United Nations Department of Economic and Social Affairs, *The* Sustainable Development Goals: Report 2022. https://unstats.un.org/ sdgs/report/2022/The-Sustainable-Development-Goals-Report-2022.pdf (2022).

- Panwar, N. L., Kaushik, S. C. & Kothari, S. Role of renewable energy sources in environmental protection: A review. *Renew. Sustain. Energy Rev.* 15, 1513–1524 (2011).
- 4. Purvis, B., Mao, Y. & Robinson, D. Three pillars of sustainability: in search of conceptual origins. *Sustain. Sci.* **14**, 681–695 (2019).
- Amponsah, N. Y., Troldborg, M., Kington, B., Aalders, I. & Hough, R. L. Greenhouse gas emissions from renewable energy sources: A review of lifecycle considerations. *Renew. Sustain. Energy Rev.* 39, 461–475 (2014).
- Bakkaloglu, S., Cooper, J. & Hawkes, A. Methane emissions along biomethane and biogas supply chains are underestimated. *One Earth* 5, 724–736 (2022).
- 7. Kristmannsdóttir, H. & Ármannsson, H. Environmental aspects of geothermal energy utilization. *Geothermics* **32**, 451–461 (2003).
- DelSontro, T., McGinnis, D. F., Sobek, S., Ostrovsky, I. & Wehrli, B. Extreme methane emissions from a Swiss hydropower reservoir: contribution from bubbling sediments. *Environ. Sci Technol.* 44, 2419–2425 (2010).
- Shields, M. A. et al. Marine renewable energy: The ecological implications of altering the hydrodynamics of the marine environment. *Ocean Coast. Manag.* 54, 2–9 (2011).
- Gill, A. B. Offshore renewable energy: ecological implications of generating electricity in the coastal zone. J. Appl Ecol. 42, 605–615 (2005).
- 11. Marques, A. T. et al. Wind turbines cause functional habitat loss for migratory soaring birds. *J. Anim. Ecol.* **89**, 93–103 (2020).
- Fthenakis, V. & Kim, H. C. Land use and electricity generation: A lifecycle analysis. *Renew. Sustain. Energy Rev.* 13, 1465–1474 (2009).
- Fradj, N. B., Jayet, P.-A. & Aghajanzadeh-Darzi, P. Competition between food, feed, and (bio) fuel: A supply-side model based assessment at the European scale. *Land Use Policy* 52, 195–205 (2016).
- Al-Mulali, U., Solarin, S. A., Sheau-Ting, L. & Ozturk, I. Does moving towards renewable energy cause water and land inefficiency? An empirical investigation. *Energy Policy* **93**, 303–314 (2016).
- 15. Howells, M. et al. Integrated analysis of climate change, land-use, energy and water strategies. *Nat. Clim. Change.* **3**, 621–626 (2013).
- Wu, Y. et al. Bioenergy production and environmental impacts. Geosci. Lett. 5, 1–9 (2018).
- 17. D'Odorico, P. et al. The global food-energy-water nexus. *Rev. Geophys.* **56**, 456–531 (2018).
- Edenhofer, O. et al. Renewable Energy Sources and Climate Change Mitigation: Special Report of the Intergovernmental Panel on Climate Change. (Cambridge University Press, 2011).
- 19. Action, P. Poor People's Energy Outlook 2018: Achieving Inclusive Energy Access at Scale. (Practical Action Publishing Limited, 2018).
- Marrou, H., Wéry, J., Dufour, L. & Dupraz, C. Productivity and radiation use efficiency of lettuces grown in the partial shade of photovoltaic panels. *Eur. J. Agron.* 44, 54–66 (2013).
- 21. Sayed, E. T. et al. A critical review on environmental impacts of renewable energy systems and mitigation strategies: Wind, hydro, biomass and geothermal. *Sci. Total Environ.* **766**, 144505 (2021).
- OECD, I. Energy and Air Pollution: World Energy Outlook Special Report 2016. (2016).
- Wee, H.-M., Yang, W.-H., Chou, C.-W. & Padilan, M. V. Renewable energy supply chains, performance, application barriers, and strategies for further development. *Renew. Sustain. Energy Rev.* 16, 5451–5465 (2012).
- 24. Horváth, G., Kriska, G., Malik, P. & Robertson, B. Polarized light pollution: a new kind of ecological photopollution. *Front. Ecol. Environ.* **7**, 317–325 (2009).
- 25. Sovacool, B. K. Who are the victims of low-carbon transitions? Towards a political ecology of climate change mitigation. *Energy Res. Soc. Sci.* **73**, 101916 (2021).

- 26. Wei, M., Patadia, S. & Kammen, D. M. Putting renewables and energy efficiency to work: How many jobs can the clean energy industry generate in the US? *Energy policy* **38**, 919–931 (2010).
- 27. Kammen, D. M. Putting Renewables to Work: How Many Jobs can the Clean Energy Industry Generate? (DIANE Publishing, 2008).
- Lambert, R. J. & Silva, P. P. The challenges of determining the employment effects of renewable energy. *Renew. Sustain. Energy Rev.* 16, 4667–4674 (2012).
- 29. Budzianowski, W. M. Negative carbon intensity of renewable energy technologies involving biomass or carbon dioxide as inputs. *Renew. Sustain. Energy Rev.* **16**, 6507–6521 (2012).
- Kothari, R., Tyagi, V. V. & Pathak, A. Waste-to-energy: A way from renewable energy sources to sustainable development. *Renew. Sustain. Energy Rev.* 14, 3164–3170 (2010).
- Finley-Brook, M. & Thomas, C. Renewable energy and human rights violations: Illustrative cases from indigenous territories in Panama. *Ann. Assoc. Am. Geogr.* **101**, 863–872 (2011).
- Lovich, J. E. & Ennen, J. R. Wildlife conservation and solar energy development in the desert southwest, United States. *BioScience* 61, 982–992 (2011).
- Robertson, G. P. et al. Sustainable biofuels redux. *Science* 322, 49–50 (2008).
- Ellabban, O., Abu-Rub, H. & Blaabjerg, F. Renewable energy resources: Current status, future prospects and their enabling technology. *Renew. Sustain. Energy Rev.* **39**, 748–764 (2014).
- McCartney, M. Living with dams: managing the environmental impacts. *Water Policy* 11, 121–139 (2009).
- Bergström, L. et al. Effects of offshore wind farms on marine wildlife a generalized impact assessment. *Environ. Res. Lett.* 9, 034012 (2014).
- Kwasinski, A., Krishnamurthy, V., Song, J. & Sharma, R. Availability evaluation of micro-grids for resistant power supply during natural disasters. *IEEE Trans. Smart Grid* 3, 2007–2018 (2012).
- Chel, A. & Kaushik, G. Renewable energy for sustainable agriculture. Agron. Sustain. Dev. 31, 91–118 (2011).
- Torres-Duque, C., Maldonado, D., Pérez-Padilla, R., Ezzati, M. & Viegi, G. Biomass fuels and respiratory diseases: a review of the evidence. *Proc Am Thorac Soc* 5, 577–590 (2008).
- Bousquet, C. et al. Assessment of hydropower potential in wastewater systems and application to Switzerland. *Renew. Energy* 113, 64–73 (2017).
- Hussey, K. & Pittock, J. The energy–water nexus: Managing the links between energy and water for a sustainable future. *Ecol. Soc.* 17, 344 (2012).
- Daniel-Gromke, J. et al. Current developments in production and utilization of biogas and biomethane in Germany. *Chem. Ing. Tech.* **90**, 17–35 (2018).
- Koh, L. P. & Ghazoul, J. Biofuels, biodiversity, and people: understanding the conflicts and finding opportunities. *Biol. Conserv.* 141, 2450–2460 (2008).
- 44. Hanafi, J. & Riman, A. Life cycle assessment of a mini hydro power plant in Indonesia: A case study in Karai River. *Procedia Cirp* **29**, 444–449 (2015).
- Shah, M. et al. Assessment of geothermal water quality for industrial and irrigation purposes in the Unai geothermal field. *Gujarat, India. Groundw. Sustain. Dev.* 8, 59–68 (2019).
- Chien, T. & Hu, J.-L. Renewable energy: An efficient mechanism to improve GDP. *Energy Policy* 36, 3045–3052 (2008).
- 47. Vangchuay, S., Niklaus, A. *Employment Gender Gap in the Renewable Energy Sector*. (169). (Decent Work and Economic Growth, 2021).
- Hristov, I., Appolloni, A., Cheng, W. & Huisingh, D. Aligning corporate social responsibility practices with the environmental performance management systems: A critical review of the relevant literature. *Total Qual. Manag. Bus. Excell.* 1–25 (2022).

- 49. Jordan, A. et al. The political challenges of deep decarbonisation: towards a more integrated agenda. *Climate Action* **1**, 6 (2022).
- Horan, D. Enabling integrated policymaking with the sustainable development goals: an application to Ireland. *Sustainability* **12**, 7800 (2020).
- Pollitt, H., Mercure, J.-F., Barker, T., Salas, P. & Scrieciu, S. The role of the IPCC in assessing actionable evidence for climate policymaking. *npj Climate Action* 3, 11 (2024).
- 52. Rockström, J., Sukhdev, P. How food connects all the SDGs. Stockholm Resilience Centre **14** (2016).
- 53. Vinuesa, R. et al. The role of artificial intelligence in achieving the Sustainable Development Goals. *Nat. Commun.* **11**, 233 (2020).
- Fuso Nerini, F. et al. Connecting climate action with other Sustainable Development Goals. *Nat. Sustain.* 2, 674–680 (2019).
- Fuso Nerini, F. et al. Mapping synergies and trade-offs between energy and the Sustainable Development Goals. *Nat. Energy.* 3, 10–15 (2018).
- Griggs, D., Nilsson, M., Stevance, A. & McCollum, D. A Guide to SDG Interactions: from Science to Implementation. (International Council for Science, Paris, 2017).

Acknowledgements

The authors would like to thank the Future Fuels Cooperative Research Centre for providing funding for this work through project RP1.2-04. The authors would also like to thank the anonymous reviewers of this paper, whose comments have improved its quality significantly.

Author contributions

Substantial contributions to the conception or design of the work or the acquisition, analysis or interpretation of the data. (JT, SAC, HRM, ACZ), Drafting the work or revising it critically for important intellectual content. (JT, SAC, HRM, ACZ), Final approval of the completed version. (JT, SAC, HRM, ACZ), Accountability for all aspects of the work in ensuring that questions

related to the accuracy or integrity of any part of the work are appropriately investigated and resolved. (JT, SAC, HRM, ACZ).

Competing interests

The authors declare no competing interests.

Additional information

Supplementary information The online version contains supplementary material available at https://doi.org/10.1038/s44168-024-00120-6.

Correspondence and requests for materials should be addressed to Jing Tian.

Reprints and permissions information is available at http://www.nature.com/reprints

Publisher's note Springer Nature remains neutral with regard to jurisdictional claims in published maps and institutional affiliations.

Open Access This article is licensed under a Creative Commons Attribution 4.0 International License, which permits use, sharing, adaptation, distribution and reproduction in any medium or format, as long as you give appropriate credit to the original author(s) and the source, provide a link to the Creative Commons licence, and indicate if changes were made. The images or other third party material in this article are included in the article's Creative Commons licence, unless indicated otherwise in a credit line to the material. If material is not included in the article's Creative Commons licence and your intended use is not permitted by statutory regulation or exceeds the permitted use, you will need to obtain permission directly from the copyright holder. To view a copy of this licence, visit http://creativecommons.org/licenses/by/4.0/.

© The Author(s) 2024